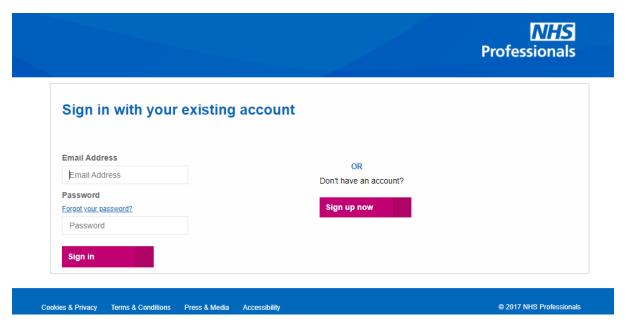
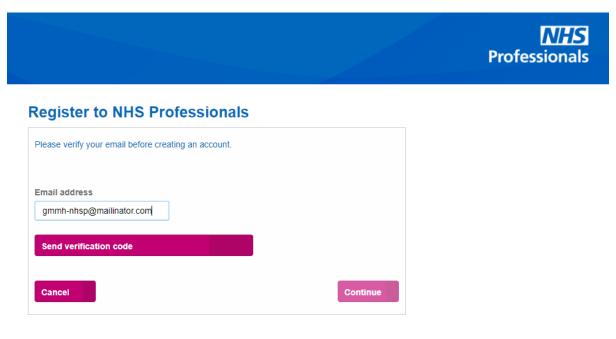
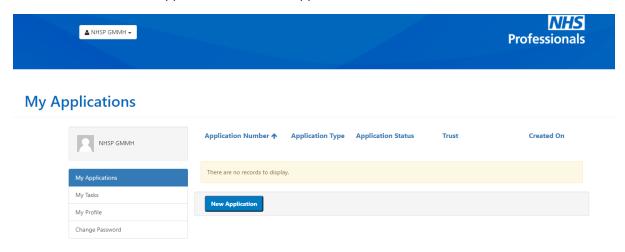
Navigate to https://joinbank.nhsp.uk/ and click on the 'Sign up now' button



Enter your email address and click on the 'send verification code' button. You will then be sent an email with a 6 digit code to verify your email. Enter this code, create a password and continue.

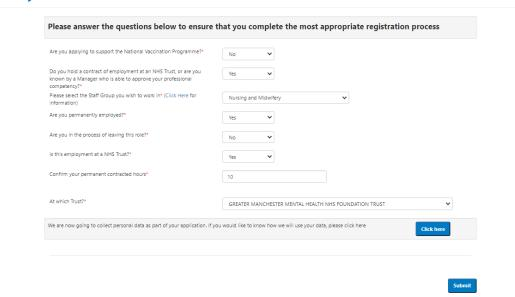


When the screen below appears click on 'New Application'



You will then reach the 'getting to Know you' section. Please complete these questions as shown below but select the Staff Group relevant to your role. Once you have answered these, click 'submit' at the bottom of the page.

Getting to know you

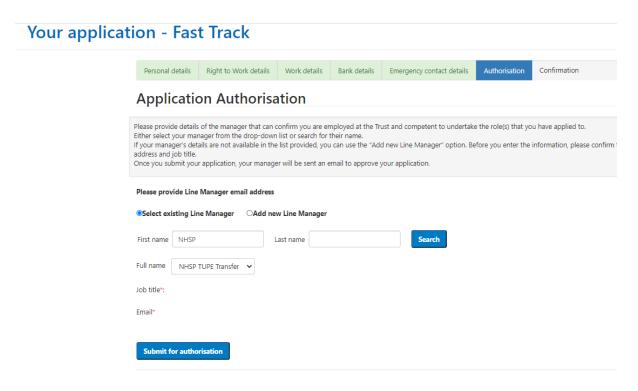


You will then be directed to the application form where we will take capture some information about you and your role. Please complete these sections until you get to the 'Authorisation' section.



Once you get to the 'Authorisation section, ensure select an existing Line Manager is selected.

Add 'NHSP' to the first name field then drop down the 'full name' field and 'NHSP TUPE Transfer will appear. Please select this.



Submit for authorisation then select 'confirm and Submit on the confirmation page.